



Welcome to this Web Conference

Fostering Strategic Partnerships to Prevent Violence Against Women

We will start soon



David S. Lee

Prevention Connection Manager

California Coalition Against Sexual Assault

888-922-5227

916-446-2520

TTY: 916-446-8802

david@calcasa.org

www.PreventConnect.org



Upcoming Events

Web Conferences

- Thursday, June 9, 2005: Toward a Community Solution: Advancing Primary Prevention of Violence Against Women (repeat of March 17 session)
- Thursday, September 15, 2005: Toward a Community Solution: Integrated Strategies to Address the Underlying Contributors of Violence Against Women

Web Dialogues

- For those who attended previous sessions
- In-depth conversation to explore primary prevention
- Tuesday, August 16, 2005



<u>www.PreventConnect.org</u>

- Sign up for Web Conferences and Web Dialogues
- Materials and Archives of previous events
- Sign up for the Prevent-Connect ListServ



How to Use this Technology

- Raise Hand
- ♦ Q&A
- Text Chat
- PowerPoint Slides



"Violence Against Women"

- Domestic violence
- Sexual violence
- Violence across the life-span
- Prevent before violence starts
- Connect to other forms of violence





Collaborative Partners

- National Sexual Violence Resource Center www.nsvrc.org
- National Youth Violence Prevention Resource Center www.safeyouth.org
- PREVENT, Preventing Violence through Education, Networking and Technical Assistance – <u>www.prevent.unc.edu</u>
- Prevention Connection- <u>www.PreventConnect.org</u>
- VAWnet, The National Online Resource Center on Violence Against Women - www.VAWnet.org

Prevention Connection is sponsored by U.S. Centers for Disease Control and Prevention. The views and information provided in the listserv and web conferences do not necessarily represent the official views of the U.S. government, CDC, or CALCASA.

Toward a Community Solution

Fostering Strategic Partnerships to Prevent Violence Against Women

Training conducted by:



May 5, 2005 11:00AM -12:30 PST; 2:00-3:30 PM EST



Sexual Violence & Intimate Partner Violence Prevention Team



Larry Cohen




Lisa Fujie Parks



Rachel Davis (& Dolfi)



Elizabeth Berger



Ryu Cheng



Training Agenda

- I. Overview, introduction, and Review
- II. 8 Steps to Effective Coalition Building
 - 8 Steps
 - ■Tension of Turf
- III. Questions and discussion
- IV. Evaluation



Imagine a World that's Safe



Caring, Choice Comfortable, Cooperative Empowering, Equality Equity, Fearless Free of Oppression Freedom, Peaceful Proud, Respect, Safe Secure, Trust



Prevention

a <u>systematic</u> process that promotes healthy environments and behaviors and reduces the likelihood or frequency of violence against women.



taking action before violence against women occurs.



Norms

MORE THAN A HABIT

SANCTION BEHAVIOR


BASED IN
CULTURE & TRADITION

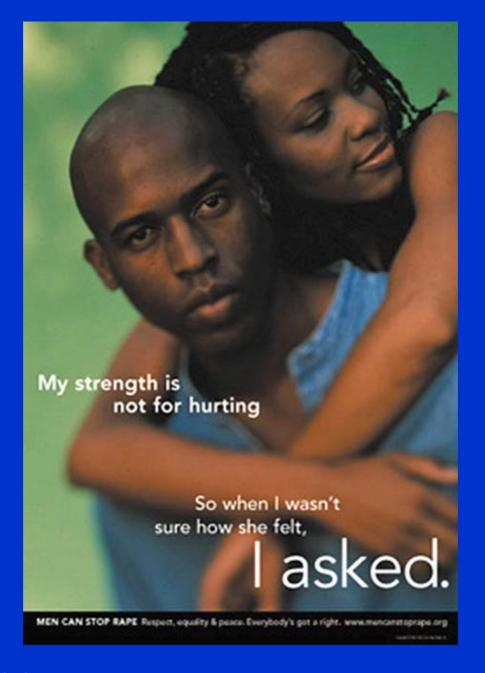
TAKEN FOR GRANTED

BEHAVIOR SHAPERS ATTITUDES, BELIEFS, WAYS OF BEING

COMMUNICATE REGULARITY
IN BEHAVIOR









The 3 Keys



Violence is complex and requires a comprehensive approach.



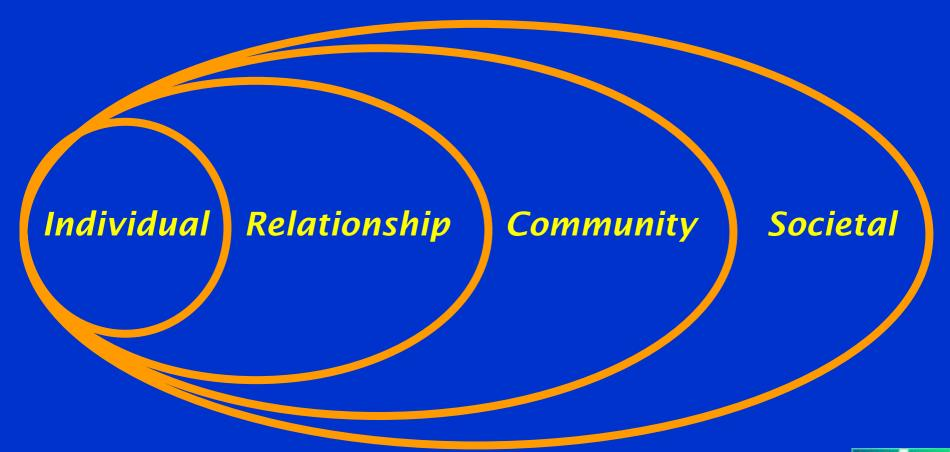
Determinants of violence and safety must be addressed.



Violence prevention requires an integrated strategy for action.



The Ecological Model







The Spectrum of Prevention

Influencing Policy & Legislation

Changing Organizational Practices

Fostering Coalitions & Networks

Educating Providers

Promoting Community Education
Strengthening Individual Knowledge & Skills



Constant Interplay

Influencing Policy & Legislation


Changing Organizational Practices

Fostering Coalitions & Networks

Educating Providers

Promoting Community Education

Strengthening Individual Knowledge & Skills





The Spectrum of Prevention

Influencing Policy & Legislation

Changing Organizational Practices

Fostering Coalitions & Networks

Educating Providers

Promoting Community Education

Strengthening Individual Knowledge & Skills



DILBERT DOGBERT, I NEED YOU TO DECIDE ON WE'RE CREATING A A PROJECT NAME. TO FACILITATE SOME PROCESS TO FIX OUR MEETINGS. PRODUCT DEVELOPMENT PROCESS. BUT FIRST WHAT KIND WE'RE HAVING SOME HOW ABOUT OF MEETINGS? PREPLANNING MEET-"DEATH SPIRAL" INGS ...

Coalitions may be...

→ Time intensive

Frustrating

→ Inefficient

Poorly utilized

"This coalition
used to be worthwhile,
but now I find it a
waste of time."

"Another meeting?
I'd like to attend but
I have real work
to do."

But they can be...



...a roadmap to achieving effectiveness and sustainability

Effective coalitions allow you to...

- Accomplish a broad range of goals
- Broaden buy-in
- Identify areas for focus
- Concentrate on comprehensive approaches



Learning Objectives

- Understand the role that coalitions can play in achieving desired outcomes to prevent violence against women
- Be familiar with the 8 Steps to Effective Coalition Building, a tool for fostering and maintaining strategic partnerships
- Understand the relationship between objectives, coalition members, and structure to achieve outcomes

Part II - Developing Effective Coalitions: The 8-Step Process

- 8. Improve through evaluation
- 7. Maintain coalition vitality
- 6. Develop a successful structure
- 5. Anticipate necessary resources
- 4. Convene the coalition
- 3. Devise preliminary objectives and activities
- 2. Recruit the right people
- 1. Analyze program objectives, determine whether to form a coalition









"A carpenter joins wood to wood...



A welder joins metal to metal...

A coalition builder joins person to person."

Bill Berkowitze & Tom Wolff

The Spirit of Coalition



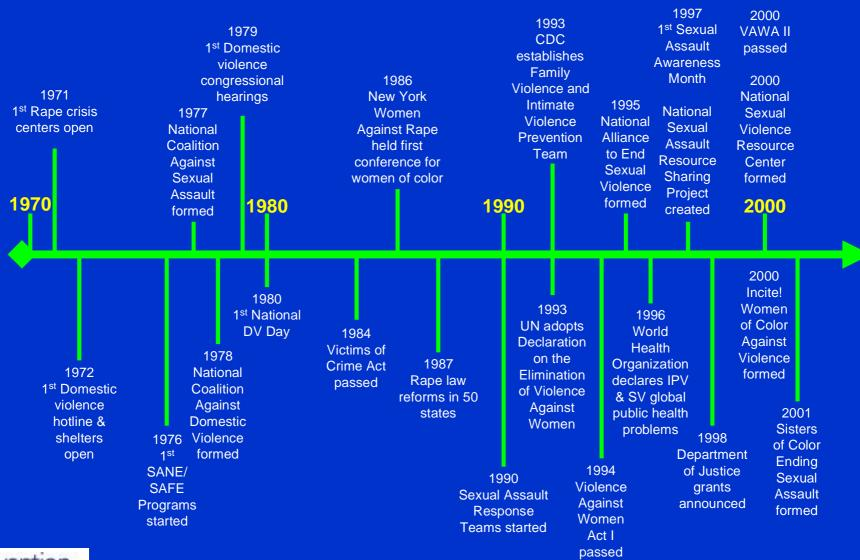
hese Americans are a peculiar people....If, in a local community, a citizen becomes aware of a human need that is not met, he thereupon discusses the situation with his neighbors. Suddenly a committee comes into existence. The committee thereupon begins to operate on behalf of the need and a new community function is established. It is like watching a miracle.

watering a minacie

Alexis de Tocqueville 1840



Milestones in the Movement







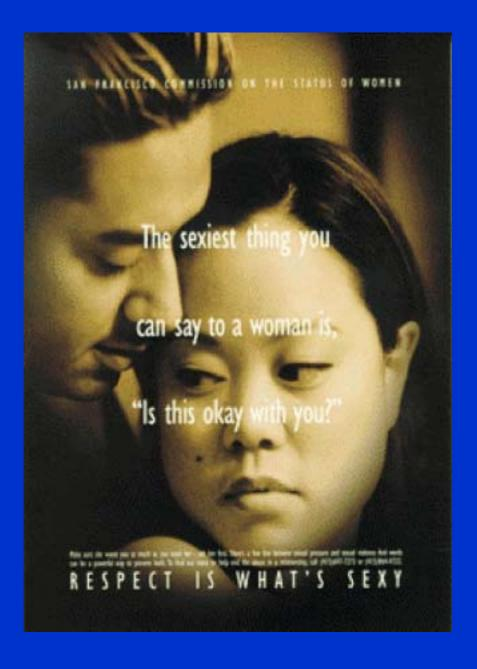


Developing Effective Coalitions

nalyze your program's objectives and determine whether to form a coalition.

Clarify current objectives

- Examine approaches which might be effective
- Assess current community strengths and needs





STEP 2

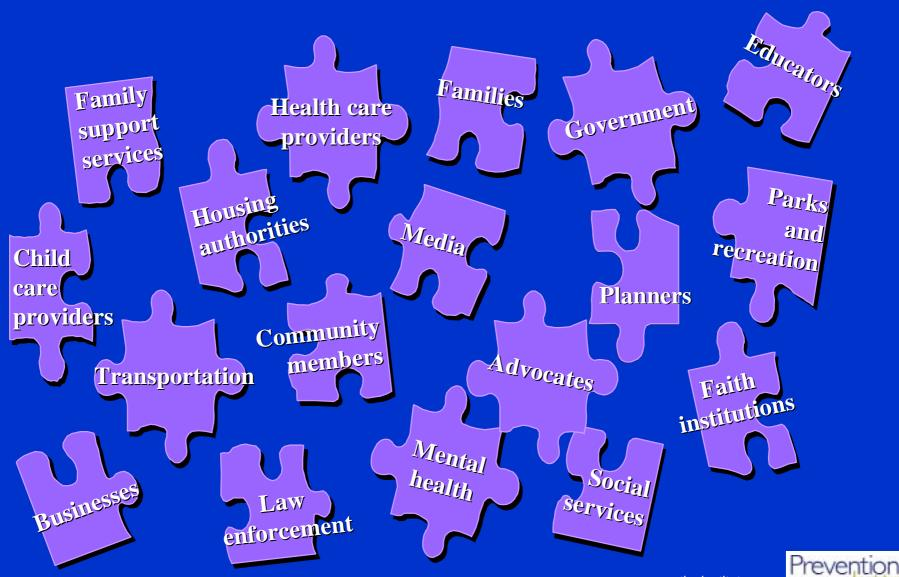
Developing Effective Coalitions

Recruit the right people.

- Identify people working on the issue
- Consider who has influence
- Determine who will be supportive
- Identify who may put obstacles in your path
- Consider how many people should be involved



VAW Coalition









Based on your experience in and with coalitions, what do you think are the main reasons that people join coalitions?

Reasons People Join Coalitions

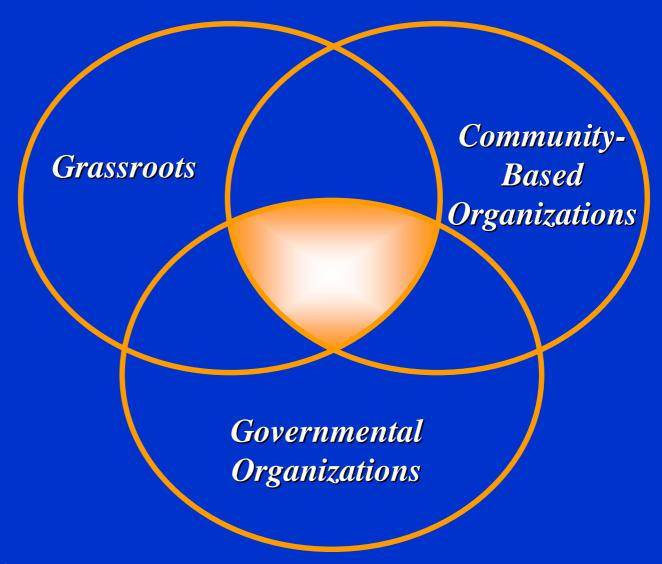
- Accomplish something important
- Passionately believe in coalition's cause
- → To be up to date on an issue
- Friends/colleagues see issue as important
- → To be involved in movement
- A place to get funding
- ◆ To not be left out or perceived as outside the movement




Coalition Members Wear Chats



Types of Collaborations

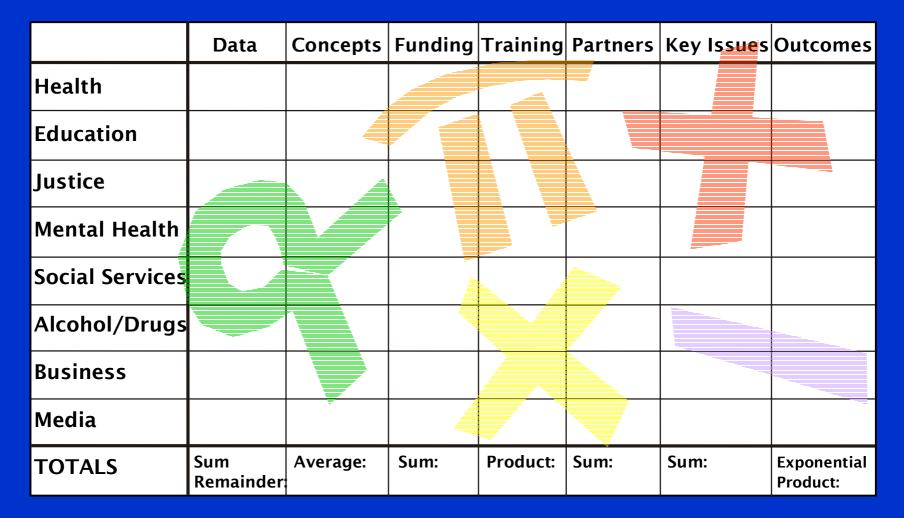


Partnerships Among Systems





Collaboration Math





Collaboration Math: Intentional Injury 42

	Data			
	Mortality; morbidity	artners	Key Issues	Outcomes
Health	Suspension; fights			
Education	Arrests; incarceration			
Justice	<u> </u>	1		
Mental Health	Danger to self & others			
Social Services	Abuse reports			
Alcohol/Drugs	Drug-related crime; suicide			
Business				
Media	Lost income & productivity			
TOTALS	If it bleeds, it leads	um:	Sum:	Exponential Product:

Sum Remainder:


Forming Broader Partnerships to Meet

Mutual Goals





Intersection of Skills



STEP 3 45

Developing Effective Coalitions

Set preliminary objectives and activities.

- Propose a variety of activities to meet members' needs and skills
- Identify short-term successes



The Spectrum of Prevention

Influencing Policy & Legislation

Changing Organizational Practices

Fostering Coalitions & Networks

Educating Providers

Promoting Community Education
Strengthening Individual Knowledge & Skills



Organizational Practices



Policy and Legislation



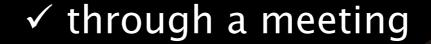




STEP 4 50

Developing Effective Coalitions

Convene the coalition...



x through a workshop

x through a conference





Based on your experience in running or participating in coalitions, what are the kinds of resources and staff support needed to effectively run and maintain a coalition?

STEP 5

Developing Effective Coalitions

Anticipate the necessary resources.


Clerical

 Meeting planning, preparation and facilitation

Membership recruitment, orientation and encouragement

- Research and data collection
- Participation in activities and projects


























Developing Effective Coalitions

Devise a successful coalition structure.

- Should coalition be ad hoc or ongoing?
- How long and frequent should meetings be?
- Should agencies officially join the coalition?
- ♦ How will decisions be made?
- How will agendas be structured?
- How much will members realistically participate between meetings?







STEP 6

Developing Effective Coalitions

Devise a successful coalition structure.

- Should coalition be ad hoc or ongoing?
- How long and frequent should meetings be?
- Should agencies officially join the coalition?
- ♦ How will decisions be made?
- How will agendas be structured?
- How much will members realistically participate between meetings?







How do you know when a coalition is floundering?

STEP 7 63

Developing Effective Coalitions

Maintain the coalition's vitality.

- Difficulties generally arise due to:
 - poor group dynamics

inadequate membership participation

■ ineffective coalition activities

external changes which affect the coalition's mission





The





"The conflict between organizations with seemingly common goals."

--Peck and Hague



Why Do Turf Issues Arise?

- Coalitions tend to be made up of passionate members
- Non-coalition related issues are brought into the coalition
- Conflicting agendas
- Previous bad relations
- Control over the coalition (identity, ideology, and strategy)
- Who gets recognition and resources



The Big Picture

◆ When turf issues arise, utilize perceived neutrality of certain members (youth, survivors) to bring the coalition back to its purpose.

▶ Try this: If the chair senses turf issues are arising, space should be made during a meeting for a speaker who can remind the coalition of its purpose.

The creation of a safe, just, equitable, and healthy environment so that women and girls and men and boys may live violence-free lives.



Transforming Communities National Advisory Committee, February 1999

Source: www.transformcommunities.org



STEP 8

Developing Effective Coalitions

Make improvements through evaluation.

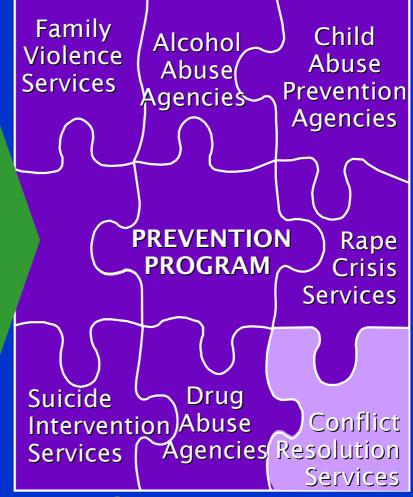
- Ask for feedback
- Evaluate the effectiveness of specific activities
- Know when it is time to dissolve, disband, or change the structure of the coalition



Developing Networks of Service Providers

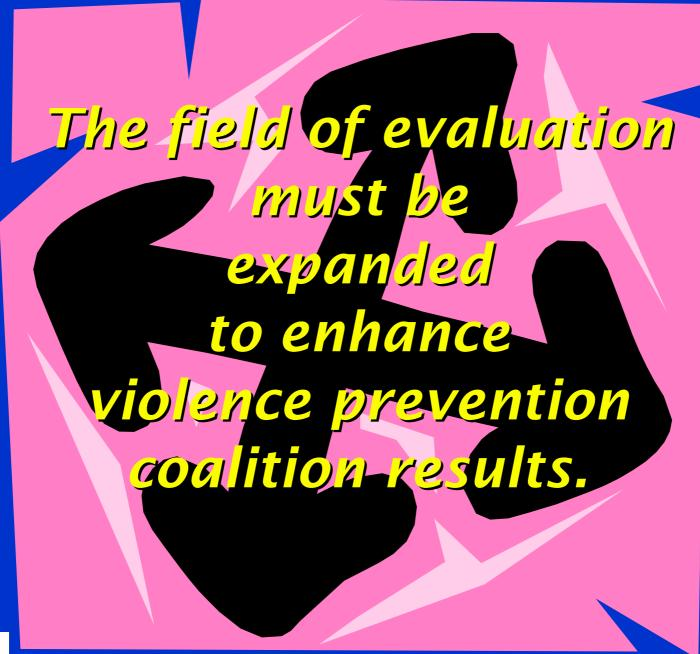


Individual Agencies



Alternatives to Violence and Abuse Coalition







Toward a more comprehensive evaluation

Current State: Must Include:

Linear Strategy

Single programs Integrated partnerships

Singular approaches Multifaceted efforts

Vacuum Context

Simplified efforts Interactive



Recognize Unintended Successes

Coalition organizers should avoid getting so caught up in any one effort as to view it as 'make or break.'

Every effort prepares for greater and more sustained efforts in the future.

-- Cherie R. Brown



"Without the coordination that this coalition provides, we never would have accomplished such a broad policy objective."



"The opportunity to interact with people from related programs strengthens my day-to-day work. Now I know who to refer my clients to and where to go for advice when I need it."



Part III

Questions and Interactive Discussion







www.preventioninstitute.org Pl_prevention connection 2_050505

Part IV

Evaluation





www.preventioninstitute.org www.eatbettermovemore.org

265 29th Street
Oakland, California 94611
phone: 510-444-7738 fax: 510-663-1280