
## THE ECONOMIC COST OF INTIMATE PARTNER VIOLENCE

#### Implications for Prevention



#### Welcome, This Web Conference Will Begin Soon





PreventConnect 1215 K Street Suite 1850 Sacramento CA 95814

Website: preventconnect.org Email: info@preventconnect.org Email Group: preventconnect.org/email/ eLearning: learn.preventconnect.org Wiki: wiki.preventconnect.org

preventconnect.org/Facebook preventconnect.org/Twitter preventconnect.org/Flickr preventconnect.org/YouTube preventconnect.org/LinkedIn preventconnect.org/Pinterest



### How to use this technology



- Raise hand
- Text chat & private chat
- PowerPoint slides
- Polling questions
- Phone
- **Closed** captioning
- Web conference guidelines

Please send a private chat message for help.

Call iLinc Technical Support at 800.799.4510.

Domestic Violence





#### PreventConnect

- Domestic violence/intimate partner violence
- Sexual violence
- Violence across the lifespan, including child sexual abuse
- Prevent before violence starts
- Connect to other forms of violence & oppression
- Connect to other prevention practitioners









#### The Economic Cost of Intimate Partner Violence: Implications for Prevention

#### Thursday, September 13, 2018 11am-12:30pm PT; 2pm-3:30pm ET

PreventConnect is a national project of the California Coalition Against Sexual Assault sponsored by U.S. Centers for Disease Control and Prevention. The views and information provided in this web conferences do not necessarily represent the official views of the U.S. government, CDC or CALCASA.

### Objectives

- Describe key findings from the "Lifetime Economic Burden of Intimate Partner Violence Among United States Adults" report
- Identify opportunities to use this data
- Describe the implications for prevention

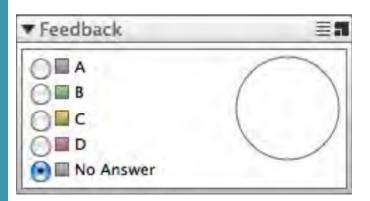




## Audience Poll



Answer on the left



Did you know about the *Lifetime* Economic Burden of Intimate Partner Violence among U.S. Adults report before the start of this web conference?

- a. I have read it or skimmed it.
- b. I saw the title in the web conference registration.
- I've seen the title outside of the PreventConnect website, emails, newsletters, etc.
- No, I've never heard of this d. report before.

omestic Violence



#### Lifetime Economic Burden of Rape Among U.S. Adults

Format: Abstract -

Send to -

Am J Prev Med. 2017 Jun;52(6):691-701. doi: 10.1016/j.amepre.2016.11.014. Epub 2017 Jan 30.

#### Lifetime Economic Burden of Rape Among U.S. Adults.

Peterson C<sup>1</sup>, DeGue S<sup>2</sup>, Florence C<sup>1</sup>, Lokey CN<sup>1</sup>.

Author information

#### Abstract

INTRODUCTION: This study estimated the per-victim U.S. lifetime cost of rape.

**METHODS:** Data from previous studies was combined with current administrative data and 2011 U.S. National Intimate Partner and Sexual Violence Survey data in a mathematical model. Rape was defined as any lifetime completed or attempted forced penetration or alcohol- or drug-facilitated penetration, measured among adults not currently institutionalized. Costs included attributable impaired health, lost productivity, and criminal justice costs from the societal perspective. Average age at first rape was assumed to be 18 years. Future costs were discounted by 3%. The main outcome measures were the average per-victim (female and male) and total population discounted lifetime cost of rape. Secondary outcome measures were marginal outcome probabilities among victims (e.g., suicide attempt) and perpetrators (e.g., incarceration) and associated costs. Analysis was conducted in 2016.

**RESULTS:** The estimated lifetime cost of rape was \$122,461 per victim, or a population economic burden of nearly \$3.1 trillion (2014 U.S. dollars) over victims' lifetimes, based on data indicating >25 million U.S. adults have been raped. This estimate included \$1.2 trillion (39% of total) in medical costs; \$1.6 trillion (52%) in lost work productivity among victims and perpetrators; \$234 billion (8%) in criminal justice activities; and \$36 billion (1%) in other costs, including victim property loss or damage. Government sources pay an estimated \$1 trillion (32%) of the lifetime economic burden.

**CONCLUSIONS:** Preventing sexual violence could avoid substantial costs for victims, perpetrators, healthcare payers, employers, and government payers. These findings can inform evaluations of interventions to reduce sexual violence.

Published by Elsevier Inc.


 PMID: 28153649
 PMCID: PMC5438753
 DOI: 10.1016/j.amepre.2016.11.014

 [Indexed for MEDLINE]
 Free PMC Article





#### February 2018



FEBRUARY 2018





#### Making a case for prevention

#### INVESTING IN A CALIFORNIA FREE FROM SEXUAL VIOLENCE

An Insight on the Costs of Sexual Violence in California

#### OUR VISION IS BIG

-a sexually respectful and healthy world free from sexual violence. The Costs and Consequence of Sexual Vialence in California is a critical piece in fulfilling this vision. In order to accomplish this task, everyone must recognize their part in shaping a vision for the future: a vision that disal ows molestation as a first sexual experience, a vision where aborers support their families without fear of a sexually hostile work environment, and a vision where we have the courage to remove those elements that normalize sexual assault in society. It is essential that everyone buy into the big picture, because as this report evidences, not doing so is far more costly. By investing in California's sexual violence intervention and prevention efforts, we invest in a healthy future for California.

- Sandra Henriquez, CEO California Coalition Against Sexual Assoult









#### Welcome



#### Kenya Fairley

Division of Family Violence Prevention and Services, U.S. Department of Health and Human Services





#### About our guests



#### Megan C. Kearns, PhD

National Center for Injury Prevention and Control, Centers for Disease Control and Prevention



#### Cora Peterson, PhD

National Center for Injury Prevention and Control, Centers for Disease Control and Prevention





#### About our guests



#### Anne Menard,

National Resource Center on Domestic Violence



#### Arlene Vassell,

National Resource Center on Domestic Violence

National Resource Center on Domestic Violence



#### **Text Chat Question**

Chat		
Public	Private	
	to send a messa	

Why is it important for you in your role(s) to consider the economic costs of intimate partner violence?





#### Intimate Partner Violence


- Intimate partner violence (IPV) is highly prevalent. Approximately 27.4% of women and 11% of men have experienced IPV in their lifetime
- Associated with negative health and economic consequences
  - Injury and death
  - Physical health (e.g., cardiovascular, gastrointestinal, nervous system conditions)
  - Mental health (e.g., depression, PTSD)
  - Missed days of school or work





## Economic Burden of IPV

- Previous estimates on the economic burden of IPV were reported at \$5.8 billion each year
- Relied on data sources from 1995 for prevalence and cost information
- Major limitations:
  - Did not capture lifetime costs
  - Excluded criminal justice costs
  - Excluded male survivors of IPV







#### Purpose

- To estimate the US lifetime pervictim cost and economic burden of intimate partner violence (IPV)
- Expand upon existing estimates by exploring costs of IPV across the lifespan and including a broader range of outcomes
- Accurate cost estimates are critical for communicating the public health burden of IPV and conducting economic evaluations of prevention efforts





National Resource Center on Domestic Violence



## What is a per-victim lifetime cost?

- There are many ways to describe the cost of a health-related experience
- A per-victim cost here refers to the economic costs over a person's lifetime resulting from that person's exposure to IPV
- This cost estimate also reflects the **potential** • cost savings from an intervention that helps a person avoid exposure to IPV
- Previous studies largely have not accounted for victims' long-term health

nestic Violence





## Literature Review and Framework for Estimating the Costs of IPV in US

- Contractor: Quality Resource Systems, Inc.
- 2-year contract to identify, synthesize, and analyze estimates of the marginal effects of IPV on key outcomes and costs associated with IPV victimization and perpetration.
- Contract Period of Performance: September 21, 2015 to September 20, 2017.

estic Violence

 Co-Pls: Christina Nicolaidis, MD, MPH and Kathryn McCollister, PhD





- Targeted literature search to identify IPV
   outcomes and associated costs
  - Criteria for inclusion was based on strength of study design and US population representativeness for reviewed studies





- Outcomes Included:
  - Acute: victim property loss or damage, physical injuries, rape-related pregnancy, lost productivity (victim and perpetrator), and victim fatalities
  - Long-term: victim mental health (e.g., PTSD, depression, anxiety), victim substance abuse, victim physical health (e.g., heart disease, asthma, sexually transmitted infections)
  - Criminal justice costs, including perpetrator lost productivity



National Resource Center



100

90

80 70

60

50 40

30 20

10 0


- Calculated marginal effects for each outcome (i.e., the proportion of victims with an outcome beyond the proportion of nonvictims reporting same outcome)
- Used to calculate the cost attributable to IPV per person

## **Example: Depression Rates in Women** Marginal Effect: 15.3% 46.5% 31.2% **IPV History No IPV History**





- Marginal effects were • calculated separately for female and male IPV survivors
- Cost per person estimate was • multiplied by total number of individuals reporting lifetime exposure to IPV





Domestic Violence



## **Key Findings**

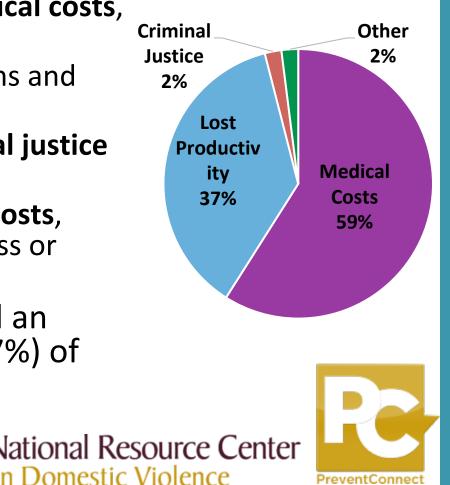
- The lifetime per-victim cost was \$103,767 for women and \$23,414 for men.
  - Reflects differences in outcomes (e.g., raperelated pregnancy), differences in number of affected victims by sex for particular outcomes, and limited research that included male victims.
- Study shows the lifetime economic cost to the U.S. population is \$3.6 trillion.
  - Includes 32 million women and 12 million men who are victims of IPV during their lives





## **Key Findings**

- The \$3.6 trillion economic cost • estimate included:
  - \$2.1 trillion (59%) in medical costs,
  - \$1.3 trillion (37%) in lost productivity among victims and perpetrators,
  - \$73 billion (2%) in criminal justice activities, and
  - \$62 billion (2%) in other costs, such as victim property loss or damage.
- Government sources paid an estimated **\$1.3 trillion** (37%) of the economic cost.



PreventConnect

#### Limitations

- Inexact timelines
- Used acute cost estimates per victim (not per victimization)
- Used **annual cost** data for some outcomes
- Did not examine **specific subpopulations**
- Some health outcomes among male survivors are not wellstudied
- Unable to include effects on most pregnancy-related outcomes
- Assumption that IPV is cause of higher outcome prevalence among victims
- Did not include cost to family and friends





- How can I use this estimate?
  - The per-victim lifetime cost of IPV is the estimated cost averted for each potential victim who does not experience IPV.





- How is this estimate likely to change in the future?
  - The per-victim estimate could change based on new information about victim outcomes or unit costs.
  - The lifetime economic burden of IPV (\$3.6 trillion) will be relatively stable.





- Why shouldn't I use the per-victim cost estimate to calculate an annual cost?
  - The economic burden estimate of \$3.6 trillion represents costs over victims' entire lifetime
  - The NISVS 12-month prevalence data does not identify how many victimizations in that time period represent first time victimization experiences so applying this per-victim cost estimate to this 12-month data would produce an overestimation of annual costs.





- Can I use this estimate to calculate my state's economic burden, using data from the NISVS state report?
  - Yes you can calculate a state's burden by multiplying the number of IPV victims by state X lifetime cost per victim
  - Important to use state-level data that utilizes a similar IPV definition as this study
    - Contact sexual violence, physical violence, and/or stalking by an intimate partner with impact (e.g., injury, missed school/work)





#### State Example: Alabama

- Utilize inputs from NISVS state report:
  - Table 5.7 (total number of female victims with IPV-related impact):
    - 613,000 in AL
  - Table 5.13 (total number of male victims with IPV-related impact):
    - 182,000 in AL

Smith, S. G., Basile, K. C., Gilbert, L. K., Merrick, M. T., Patel, N., Walling, M., & Jain, A. (2017). National Intimate Partner and Sexual Violence Survey (NISVS): 2010-2012 state report. National Resource Center on Domestic Violence





#### State Example: Alabama

- Multiply by lifetime cost per victim:
  - Women: 613,000 X \$103,767 = \$63.61 billion
  - Men: 182,000 X \$23,414 = \$4.26 billion
- Total Lifetime Burden for Alabama:



- \$68 billion (2014 USD)





#### Text Chat Question

Chat		
Public	Private	
	to send a messag	

How do you see economic costs of IPV applying to your work and your role?





## Implications

- IPV is a significant problem that can result in short-term and chronic physical and mental health consequences. This study highlights the significant economic burden of such violence to victims and communities.
- Average per-person measures can help us estimate the per-person and overall economic burden of injuries and health conditions. These measures can help us show the value of population-based prevention programs.





#### **Questions and Comments?**

#### Citation:

 Peterson, C., Kearns, M.C., McIntosh, W., Estefan, L.F., Nicolaidis, C., McCollister, K., Gordon, A., & Florence, C. (2018). Lifetime economic burden of intimate partner violence. *American Journal of Preventive Medicine*.

tional Resource Center

omestic Violence

- To read and download, go to https://www.ajpmonline.org/article/ S0749-3797(18)31904-4/abstract









#### For more information, contact CDC 1-800-CDC-INFO (232-4636) TTY: 1-888-232-6348 www.cdc.gov

The findings and conclusions in this report are those of the authors and do not necessarily represent the official position of the Centers for Disease Control and Prevention.

## Implications

## Why are these updated IPV cost estimates so valuable to us?

How can we use them to support our intervention and prevention efforts?





**Finding** – The lifetime cost of IPV is \$103,767 per female victim and \$23,414 per male victim, or \$3.6 trillion.

### **Talking Points**

Intimate partner violence is very costly for individuals and families, as well as society as a whole.

Making sure that ALL victims of intimate partner violence have a place to turn for help while also investing in prevention will protect lives, reduce harm, and save money.





**Findings –** IPV has a range of impacts and associated costs:

- injuries, fatalities, acute and long-term health and mental health impacts (59%)
- lost productivity for both victims and those who caused harm (37%)
- criminal legal system costs (2%)
- property loss and damage and other costs (2%)

### **Talking Points**

The impacts of IPV are broad and multi-faceted.

*Our intervention and prevention efforts must also be broad and multi-faceted.* 





**Findings** – Government sources paid an estimated \$1.3 trillion (37%) of the economic cost of IPV.

### **Talking Points**

The costs of IPV are borne by every level of government as well as by private funders, businesses, communities, families and individuals.

Better responding to and preventing IPV requires commitment, cooperation and leadership across a range of sectors.





## **Policy Implications of IPV Cost Data**



### **Preventing Intimate Partner** Violence Across the Lifespan:

A Technical Package of Programs, **Policies, and Practices** 

CDC's IPV Technical Package (2017) provides evidenceinformed guidance on preventing IPV



on Domestic Violence



## Policy Implications of IPV Cost Data

**Technical Package –** Evidence-informed IPV prevention opportunities include:

- Comprehensive, affordable, accessible health and mental health care systems
- Responsive workplace policies
- Strong economic supports for families, including work-family supports and and safe housing options
- Eliminate inequality across gender, racial/ethnic, and income groups

ional Resource Center

nestic Violence

Support for survivors to increase safety and reduce harms



- There are many health, safety and equity reasons to prevent IPV.
- The IPV cost study provides us another:
  - If we reduced <u>by half the current number of</u> women (32 million) and men (12 million) who are victims of intimate partner violence in their lifetimes, we would reduce costs to individual victims and society by \$1.8 trillion.











### **Gender Violence Fueled by Systemic Oppressions**

#### Patriarchy, Racism Capitalism, and other Systemic Oppressions


 Dynamic systems of power and dominance

### Government, Courts, Schools, Religious Institutions, and other

 May educate and enforce oppression and dominance.

Families, Friends, and Peers – Influences us to accept discrimination (i.e. sexism), inequity (i.e. strict gender roles) or oppression.

Individuals - May choose to discriminate or use violence that is fueled by a dynamic system of power and dominance.



This illustration shows how individuals, families, friends, and peers, community, and larger societal institutions are interconnected. Individuals do not act in isolation and are influenced by contexts and social structures in which we live.

## **Awareness/Prevention Integration**

- Awareness <u>and</u>
   Prevention
- Call to Action
- Storytelling for social change









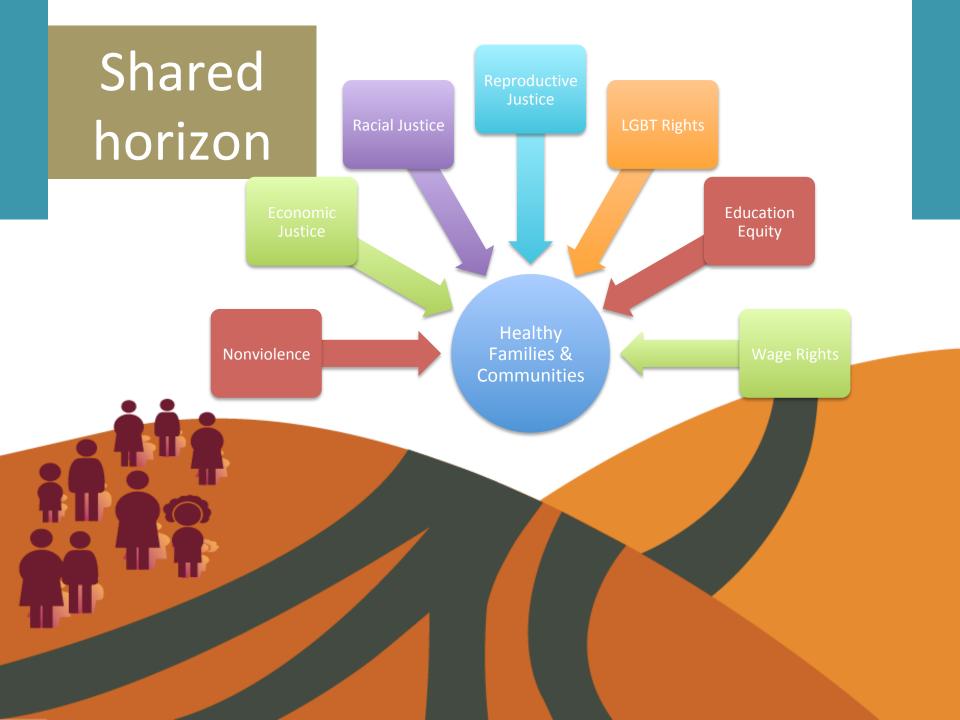




### AWARENESS + Action = Social Change









Advancing a unified national prevention agenda.

PreventIPV.org promotes strategies, tools, and lessons learned by state/territory and community-based prevention programs across the United States.







## National Resource Center on Domestic Violence

### **Connect with us:**

The National Resource Center on Domestic Violence (www.nrcdv.org) provides a wide range of free, comprehensive, and individualized technical assistance, training, and specialized resource materials. Access our publications online at VAWnet.org.

Call:	1-800-537-2238
mail:	<u>nrcdvTA@nrcdv.org</u>
ollow:	@NRCDV
ike:	@NRCDV
log:	nationaldvam.tumblr.com
ost:	instagram.com/nrcdv/
	mail: ollow: ike: log:

## **Invest in Prevention**

Preventing future incidents of sexual violence, while maintaining and improving services, would **REDUCE** COSTS to victims, governments and society. READ THE FULL REPORT AT CALCASA.ORG 



National Resource Center

on Domestic Violence

## Return on prevention investment

Every prevented rape of an adult could save up to

Every prevented rape or sexual assault of a child could save up to

\$163,800



READ THE FULL REPORT AT CALCASA.ORG

CALIFORNIA COALITION AGAINST SEXUAL ASSAULT



PreventConnect 1215 K Street Suite 1850 Sacramento CA 95814

Website: preventconnect.org Email: info@preventconnect.org Email Group: preventconnect.org/email/ eLearning: learn.preventconnect.org Wiki: wiki.preventconnect.org

54



preventconnect.org/Facebook preventconnect.org/Twitter preventconnect.org/Flickr preventconnect.org/YouTube preventconnect.org/LinkedIn preventconnect.org/Pinterest