Welcome, this web conference will begin soon

TAKING PREVENTION ONLINE Tips & Best Practices for Facilitating Engaging Online Events

Thursday, August 27 11 am PT | 2 pm ET





Meet the PreventConnect Team



Ashleigh Klein-Jimenez Project Manager she/her/hers



Tori VandeLinde Project Coordinator she/her/hers



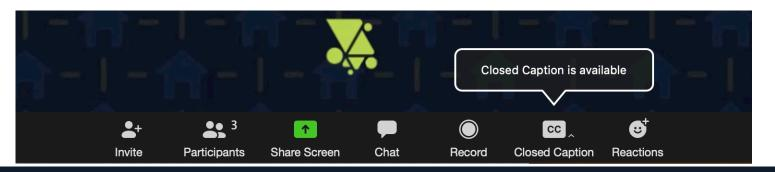


PreventConnect.org info@PreventConnect.org PreventConnect.org/email - email group Learn.PreventConnect.org - eLearning

Follow Us twitter.com/PreventConnect facebook.com/PreventConnect

How to use Zoom

- Text chat
- PowerPoint Slides
- Polling Questions
- Phone
- Closed Captioning
- Web Conference Guidelines





PreventConnect

- Domestic violence/intimate partner violence
- Sexual violence
- Violence across the lifespan, including child sexual abuse
- Prevent before violence starts
- Connect to other forms of violence and oppression
- Connect to other prevention practitioners



TAKING PREVENTION ONLINE Tips & Best Practices for Facilitating Engaging Online Events

Thursday, August 27 11 am PT | 2 pm ET

PreventConnect is a national project of the California Coalition Against Sexual Assault sponsored by the U.S. Centers for Disease Control and Prevention. The views and information provided in this web conference do not necessarily represent the official views of the U.S. government, CDC or CALCASA.

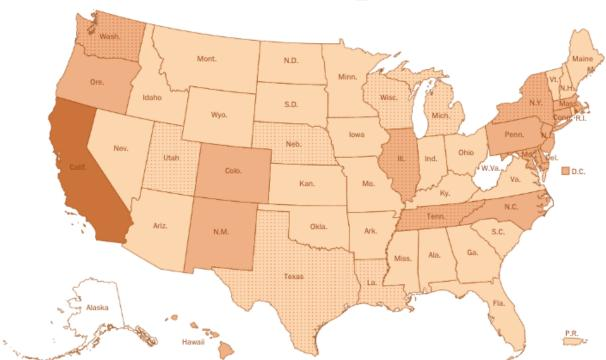




- Identify the possibilities and limitations of virtual platforms
- Identify logistical factors to consider when hosting virtual events
- Describe the key principles to develop an engaging online prevention event
- Discuss opportunities to adapt in-person prevention programming to online platforms



Our current context



State restrictions: Major Moderate Minor None Vary by region



What we heard from you

Challenges

- Privacy, safety, accessibility
- Misperception that online is easier to prepare
- Interest/capacity of audience

Opportunities

- Broader audience reach
- Expanding social media/ digital reach
- Learning how to make online prevention engaging



Sustaining Prevention Efforts





Prevention messaging



A guide for reframing sexual violence



Where we're going and where we've been

Making the case for preventing sexual violence



What's the evidence base?

| Strategy Approach S Promote Social Norms that Protect Against Violence • Bystander approaches • Mobilizing men and boys as allies • Social-emotional learning programs for coll • Healthy relationship skills T Teach Skills to Prevent sexual Violence • Social-emotional learning • Teaching healthy, safe dating and intimate relationship skills to adolescents • Promoting healthy sexuality • Empowerment-based training • Men and boys as allies in prevention • Bystander empowerment and educat • Family-based programs O Provide Opportunities to Empower and Support Girls and Women • Strengthening leadership and opportunities for girls • Improving safety and monitoring in schools • Establishing and consistently applying workplace policies • Improve reganizational policies and violation • Modify the physical and social environ | Preventing IPV | | STOP SV | | | |
|---|---------------------------------|---|--|--|--------------------------------|----|
| Social-emotional learning programs for components Social-emotional learning programs for components T Promote Social Norms that Protect Against Violence • Bystander approaches • Mobilizing men and boys as allies • Men and boys as allies in prevention T Teach Skills to Prevent Sexual Violence • Social-emotional learning • Social-emotional learning • Men and boys as allies in prevention • Promoting healthy, safe dating and intimate relationship skills to Prevent Sexual Violence • Social-emotional learning • Men and boys as allies in prevention • Promoting healthy, safe dating and intimate relationship skills to Prevent Sexual Violence • Social-emotional learning • Men and boys as allies in prevention • Promoting healthy, safe dating and intimate relationship skills to Prevent Sexual Violence • Social-emotional learning • Men and boys as allies in prevention • Promoting healthy, safe dating and intimate relationship skills to Prevent Sexual Violence • Strengthening economic supports for women and families • Early childhood home visitation • Provide Opportunities to Empower • Strengthening leadership and opportunities for girls • Improve school dimate and safety • Improve safety and monitoring in schools • Improve safety and monitoring in schools • Improve conganizational policies and women • Improve stephold financial secure • Improve stephold financial secure | | Approach | Strategy | Approach | | |
| S Protect Against Violence • Mobilizing men and boys as allies • Men and boys as allies in prevention T Teach Skills to Prevent Sexual Violence • Social-emotional learning • Social-emotional learning • Teaching healthy, safe dating and intimate relationship skills to adolescents • Promoting healthy sexuality • Early childhood home visitation • Provide Opportunities to Empower and Support Girls and Women • Strengthening leadership and opportunities for girls • Improving safety and monitoring in schools • Improving safety and monitoring in schools • Improving safety and monitoring in schools • Strengthen economic supports for • Strengthen household financial security | | Social-emotional learning programs for youth Healthy relationship programs for couples | Teach safe and healthy relationship skills | | | |
| Image: Teach Skills to Prevent Sexual Violence • Social-emotional learning • Social-emotional learning • Engage influential adults and peers • Bystander empowerment and education is particulated programs 0 Provide Opportunities to Empower and Support Girls and Women • Strengthening leadership and opportunities for girls • Early childhood home visitation 0 Provide Opportunities to Empower • Strengthening leadership and opportunities for girls • Improving safety and monitoring in schools • Improving safety and monitoring in schools • Improving safety and consistently applying workplace policies • Improving safety and consistently applying workplace policies • Strengthen household financial securities | tion | Men and hows as allies in prevention | Engage influential adults and peers A Men and boys as allies in prevention Bystander empowerment and education | | | S |
| T Teach Skills to Prevent Sexual Violence adolescents - - Early childhood home visitation O Provide Opportunities to Empower and Support Girls and Women - Strengthening economic supports for women and families - Early childhood home visitation O Provide Opportunities to Empower and Support Girls and Women - Strengthening leadership and opportunities for girls - - Improve school climate and safety O Provide Opportunities to Empower and Support Girls and Women - Strengthening leadership and opportunities for girls - - Improve school climate and safety - Improving safety and monitoring in schools - - Improve organizational policies and women - Strengthen household financial security | | Bystander empowerment and education | | | | |
| 0 Provide Opportunities to Empower and Support Girls and Women • Strengthening economic supports for women and families • Strengthening leadership and opportunities for girls • Improve school climate and safety • Improve organizational policies and • • Modify the physical and social environments 0 Provide Opportunities to Empower and Support Girls and Women • Improve school climate and safety • Improve organizational policies and • • Modify the physical and social environments 0 • Improving safety and monitoring in schools • Establishing and consistently applying workplace policies • Strengthen economic supports for • Strengthen household financial security | ly engagement nship programs | Early childhood home visitation Preschool enrichment with family engagement Parenting skill and family relationship programs Treatment for at-risk children, youth and families | | adolescents • Promoting healthy sexuality | | T |
| Create Protective Environments Improving safety and monitoring in schools Establishing and consistently applying workplace policies Strengthen economic supports for Strengthen household financial security | ety and workplace climate | | Create protective environments | | | 0 |
| approaches | security | Strengthen household financial security Strengthen work-family supports | Strengthen economic supports for families | Establishing and consistently applying workplace policies Addressing community-level risks through environmental | Create Protective Environments | P |
| SV Support victims/Survivors Preatment for a tick children and families to prevent problem Patient-centered approaches | | Housing programs First responder and civil legal protections | | Treatment for victims of SV Treatment for at-risk children and families to prevent problem | | sv |



Poll - How many virtual meetings, web conferences, etc. have you attended in the last month?







Possibilities and Limitations of Virtual Platforms

Know Your Purpose

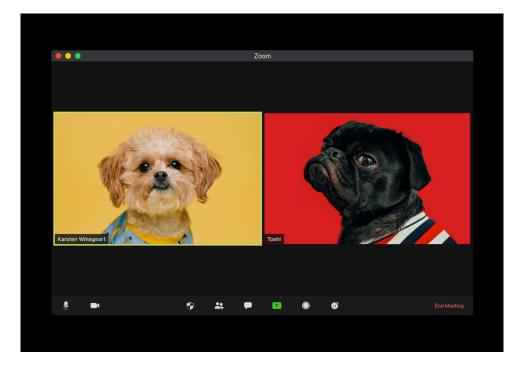
- Community building
- Sharing knowledge, information, resources
- Dissemination





Know Your Audience

- Internet bandwidth
- Accessibility
- Security measures
- Time zones
- "Zoom Fatigue"





Decide Your Methodology

- Pedagogy
- Real time vs. asynchronous





Poll- Which methodology would you choose?





Logistical Factors to Consider

What virtual web conferencing and meeting platforms are you familiar with? ~


Chat

From Me to Everyone:

Use this text chat box to respond to our questions, ask your own, and connect with others!

To: Everyone 🔻

Type message here...



- Ease of use
 - For hosts
 - For participants
- Size of audience
- License cost
- Reliability





- Features
 - Audio/visual
 - Ability to share video?
 - Visible list of participants
 - Public chat vs. Q&A box vs. Private chat
 - Whiteboard
 - Screen sharing vs. push PowerPoint
 - Breakout rooms
 - Polling questions





- Branding and customization
- Accessibility
 - Bandwidth
 - Devices
 - Live captioning
 - Interpretation (including ASL)
 - Government agency restrictions





- Security
- Registration & follow up options
- Recording
- Customer service
- Data and evaluation collection





Principles of Online Engagement

What makes a web conference/meeting/ convening engaging? Text Chat Question

 \sim

Chat

From Me to Everyone:

Use this text chat box to respond to our questions, ask your own, and connect with others!

To: Everyone 🔻

Type message here...



Always do a practice session!



Designing engaging virtual experiences

- Identify and assign roles
 - Host/facilitator
 - Presenters
 - Tech person
 - Manage text chat
- Start on time and end on time
- Tech tutorial

How to use Zoom

- Text chat
- PowerPoint Slides
- Polling Questions
- Phone
- Closed Captioning
- Web Conference Guidelines





Designing engaging virtual experiences

- Consider how to/when launch platform
 - Fill the "dead air" at the beginning
 - How/when to check in with presenters
- Lead with high energy
- Welcome participants use names
- Consider using live video
- Treat attendees as collaborators





PreventConnect.org info@PreventConnect.org PreventConnect.org/email - email group Learn.PreventConnect.org - eLearning

Follow Us twitter.com/PreventConnect facebook.com/PreventConnect



Designing engaging virtual experiences

- Use vibrant visuals
- Be spontaneous and flexible
- Engage audience using multiple modalities (15 minute rule)
 - Polling questions
 - Text chat
 - Breakout rooms
 - Audio/Video
 - Reaction emojis





What other ways have you seen people engage their audience or online participants?

Text Chat Question

 \sim

Chat

From Me to Everyone:

Use this text chat box to respond to our questions, ask your own, and connect with others!

To: Everyone 🔻

Type message here...

Creating Equitable Online Spaces

Where and how does oppression show up in online meetings?

Equitable Community Engagement in the Time of Social Distancing



Equitable Community Engagement in the Time of Social Distancing: <u>https://</u> www.saferoutespartnership.org/ blog/equitable-communityengagement-time-social-distancing



Using Video to Assess Student Attention in Virtual Class Meetings

Don't Do This

- Connect students' video use and eye contact time to participation points, grading, or school attendance.
- Remove students from the meeting if their videos are not on.
- Trick students into turning on their videos (e.g., for a class dance party).
- Give extra credit to students who have their video on.

Do This!

- CHOICE. Let students decide whether to turn on, or keep on, their video. Allow them to use virtual or blurred backgrounds and fun filters (e.g., be a banana or potato!). <u>https://bit.ly/virtualmtgfilters</u>
- REAL-TIME CHECK-IN. Ask questions often to assess student understanding. Allow students to respond via audio or virtual meeting tools (e.g., chat box, polls, nonverbal reactions - "thumbs up").
- USE DIGITAL ASSESSMENT TOOLS. Collect different types of data to evaluate ongoing learning - Answer Garden, Gimkit, Kahoot, Google Forms, Poll Everywhere, Socrative, Crowdsignal, Formative, Classkick, Ted-Ed, Playposit, Ed Puzzle, Nearpod, etc.. <u>https://bit.ly/formassesstech</u>



Why Does It Matter?

PRIVACY. Students might be uncomfortable displaying their living space to their peers.

SAFETY. Students (and their family members) may not want their image captured, recorded, or shared. Students could be cyberbullied if a classmate takes a screenshot of their video.

EQUITY. Students might have unreliable Internet access, low bandwidth, devices without video capabilities, or limited access to a device.

PERSONAL. Students might feel shy or anxious to be on camera. https://bit.ly/zoomcams

"But I Don't Like Teaching to Blank Screens"

Teach students to setup their Google Meet or Zoom profile picture as a bitmoji, school photo, or a favorite selfie. When the camera is off, the students' profile picture will show up, giving you a virtual audience to talk to.



Ask Before Assume


This is a challenging time for everyone. If students are struggling to show attentiveness, ask questions rather than make assumptions about their actions or punish them for lack of engagement.

Infographic created by Torrey Trust, Ph.D. is licensed under CC BY SA NC 4.0 | Template designed by Rachelle Wooten 2014



Advice from "Leading Groups Online"

- Expect to do less with original/inperson curriculum or goals when online
 - Stress and mental load of looking at a computer
- Make connections
 - Connection > Content during these times
- Give yourself a break
 - Laugh off tech hiccups, be gentle with yourself, this is new to everyone





What will you take from today's conversation to incorporate into your next online event?

Text Chat Question

v

Chat


From Me to Everyone:

Use this text chat box to respond to our questions, ask your own, and connect with others!

To: Everyone 🔻

Type message here...

Questions?





Resources

- Leading Groups Online: A Down-and-Dirty Guide to Leading Online Courses, Meetings, Trainings, and Events During the Coronavirus Pandemic:
 - http://www.leadinggroupsonline.org/ebooks/ Leading%20Groups%20Online.pdf
- Equitable Community Engagement in the Time of Social Distancing:
 - https://www.saferoutespartnership.org/blog/equitablecommunity-engagement-time-social-distancing



Resources

- Past PreventConnect web conferences:
 - Preventing Violence in Our Homes: Meeting this moment with connection, care, and justice
 - http://www.preventconnect.org/2020/04/preventing-violence-inour-homes-meeting-this-moment-with-connection-care-andjustice/
 - Let's Connect: Preventing Sexual and Intimate Partner Violence During a Pandemic
 - http://www.preventconnect.org/2020/03/lets-connect-sexual-andintimate-partner-violence-prevention-during-a-pandemic/





PreventConnect.org info@PreventConnect.org PreventConnect.org/email - email group Learn.PreventConnect.org - eLearning

Follow Us twitter.com/PreventConnect facebook.com/PreventConnect